

Phil Norton

CEO

Safe Harbor Statement



Statements in this presentation, which are not historical facts, may be deemed to be "forward-looking statements." Actual and anticipated future results may vary due to certain risks and uncertainties, including, without limitation; possible adverse effects resulting from the recent financial crisis in the credit markets and general slowdown of the U.S. economy such as our current and potential customers delaying or reducing technology purchases, increasing credit risk associated with our customers and vendors, reduction of vendor incentive programs, the possibility of additional goodwill impairment charges, and restrictions on our access to capital necessary to fund our operations; the existence of demand for, and acceptance of, our products and services; our ability to adapt to changes in the IT industry and/or rapid change in product standards; our ability to hire and retain sufficient personnel; our ability to protect our intellectual property; our ability to raise capital and obtain non-recourse financing for our transactions; our ability to realize our investment in leased equipment; our ability to reserve adequately for credit losses; fluctuations in our operating results; and other risks or uncertainties detailed in the Company's Annual Report on Form 10-K for the fiscal year ended March 31, 2010 and other periodic filings with the Securities and Exchange Commission and available at the SEC's website at http://www.sec.gov.

We wish to caution you that these factors could affect our financial performance and could cause actual results for future periods to differ materially from any opinions or statements expressed with respect to future periods in any current statements. All information set forth in this presentation is current as of the date of this presentation and ePlus undertakes no duty or obligation to update this information.

ePlus' vision is....

...to be our customer's partner for technology solutions, services, and financing in the most cost effective manner.

Company Overview



ePlus provides technology solutions and IT products, specializing in advanced technology engineering services, leasing, and proprietary software, to automate the supply chain including spend analytics, procurement and asset management.

- + FYE 3/31/2010:
 - + \$684 million in revenues
 - + Non-GAAP earnings of \$15.2 million, or \$1.79 per diluted share¹
- + Strong Balance Sheet
- + 661 employees
- + 25 offices nationwide
- + Diversity: 3 interrelated solution sets--technology, financing, & software
- + Certified by world's technology leaders

¹ Excludes a pre-tax goodwill impairment charge of \$4.0 million, see appendix.

Key Takeaways



- + Maintain strong balance sheet
- + Organic Growth:
 - + Capture more spend within customer base
 - New technology solutions
 - Add-on sales and services
 - + Profitably expand market share
 - TeleSales for new customers
 - Hire sales professionals
- + Acquisitions
 - Tuck-under within present market areas
 - New territories/technologies
- + Continue to expand professional services for advanced technologies
- + Improve operating leverage with increased productivity/better systems
- + Drive OneSource[©] to be our customer's preferred web portal for IT searching, procurement, and supply chain management

Mark Marron

COC

Business Overview



- + We deliver world-class IT products from top manufacturers, professional services, flexible lease financing and proprietary software
- + Serve diversified customer base of over 1,500 commercial, federal, and state/local governments and educational institutions ("SLED") customers

 National direct sales and national engineering teams supported by inside sales and telesales personnel:

- 268 sales and marketing associates
- 152 technical support associates
- + Certified with world's technology leaders:





















HP Preferred Elite Partner (National)

+ Highest Level of Authorization

Cisco Gold DVAR (National)

+ Master Unified Communications and Security Specialized; multiple ATPs

VMware National Premier Partner

+ Highest Level of Authorization

Microsoft Gold Partner (National)

+ National Systems Integrator

IBM Premier Business Partner

+ IBM Exact Program

NetApp Star Partner

+ Certified Engineers, Architects and Executives

Oracle Gold Partner

+ Sun SPA Executive Partner (National)

Why Clients Choose ePlus



+ Our Focus on the Customer

Our customer-centric, project management approach ensures customer satisfaction

+ Our Proprietary software & business methods reduce costs

 Our Web Portal, OneSourceIT, Helps Streamline and Optimize Supply Chain for Our Clients

+ Our Team

 Industry leading engineers, account managers and inside sales to support our clients

+ Our Complete Solution Set

Technology, financing, and sourcing

Technology Solutions – Four Quadrants of Focus

Odd Center

Ingrestructure

ePlus Technology Solutions



Data Center Solutions

- + Virtualization
- Servers & Blade Servers
- + Storage & Data Protection
- + Network & Security
- + Green Data Center
- + Cloud Computing

Unified Communications Solutions

- + IP Telephony / Unified Unified Communications Communications
 - + Collaboration & **TelePresence**
 - + Assessment Services
 - + Support Services

Infrastructure **Solutions**

- + Power, Cooling, Racks & Structured Cabling
- + Desktop, Laptop, Mobile Devices & Print
- + Microsoft AD & Exchange Migration
- + Business Continuity & Disaster Recovery
- + Wireless
- + Physical Security
- + Print

Security Solutions

- + Physical Security & Access Control Solutions
- + Network Admission Control & Identity Management Solutions
- + Protection Against Cyber Crime
- + Monitoring Tools
- + Corporate Compliance
- + Data Protection

Leasing & Supply Chain Solutions



IT Procurement

- + Expertise in high-transaction volume
- Rapid response to customer requests, configurations, and quotes
- Expert analysis of customer requirements
- Wide breadth of offerings
- **Expedited shipping**
- Contract management
- Staging, deployment, and project execution services



Leasing and Financing Solutions

- + Equipment leasing
- + Software leasing
- Total project finance
- Technology refresh programs
- + Asset tracking and lifecycle automation / management approach
- + Flexible structures customized to meet your needs
- + Commercial, state and local, education, healthcare, and federal markets

eCommerce Solutions

OneSource IT

- Online ordering and order tracking
- Extensive ePlus catalog (500,000+ products)
- Real-time price and availability
- Contract compliance
- Comprehensive reporting

OneSource IT+

- + Source IT from ePlus catalog or catalogs from any supplier
- IT portal to centralize IT spend
- Single ordering process
- Back office integration
- Analysis of your IT spend

Diversified Customer Base



- + More than 1,500 customers in a variety of industries and geographies
 - No single customer represents more than 5% of revenue
 - Public sector
- + Majority of commercial customers are middle market in size
- + Significant opportunity to expand current client base
 - 50,000 potential customers with annual revenues between \$25 million and \$2.5 billion
- + Actively seeking new accounts
 - Direct field sales
 - TeleSales effort
 - Electronic commerce (OneSource[©])
 - Targeted direct marketing



With locations all across the country, ePlus has a strong local presence and national exposure

+ 20+ office locations with regional centers in: CA, MA, MD, NC, NY, NJ, PA, TX, VA

Elaine Marion

CFO

Multiple Sources of Revenue and Earnings



+ Technology Segment

Sales

- In FY10, sales of Cisco products generated 37% of revenue; sales of HP products generated 18% of revenue
- Other major manufacturers: VMware, NetApp,
 Sun, Microsoft, EMC, IBM, etc.
- Tiered mfg. incentive programs and rebates
- Category Diversity
- Customer/Geographical Diversity

Services

UC, Data Center, Security Solutions,
 Storage Services

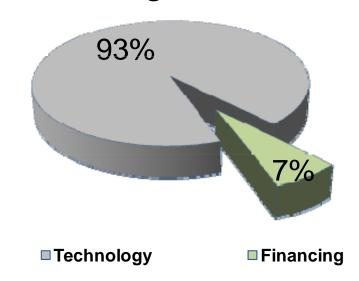
ePlus Software

 Procurement, lifecycle asset management services, document management

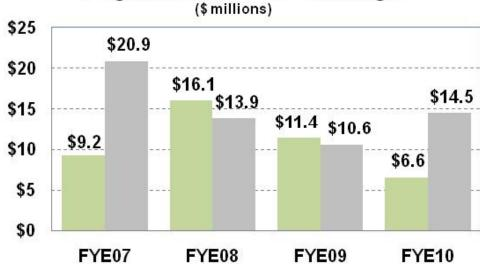
+ Financing Segment

- IT & medical equipment
- Commercial, federal, state, local, and education

FYE10 Segment Revenues



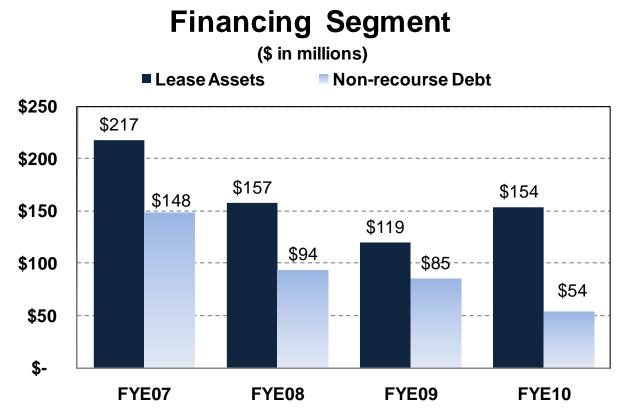
Segment PreTax Earnings



Financing Segment



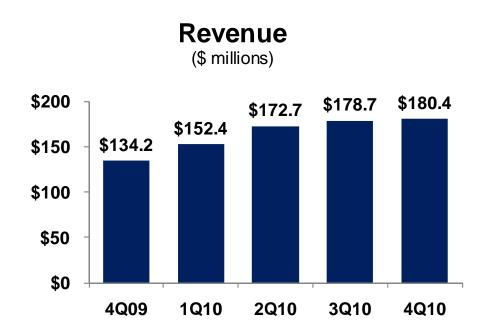
- + Maintain credit quality and risk profile
- + Use balance sheet to provide financing to credit worthy customers
- + Increase focus on federal government & public sector
- + Focus on ePlus Technology customers to increase leasing volume and technology sales
- + Hire more sales professionals



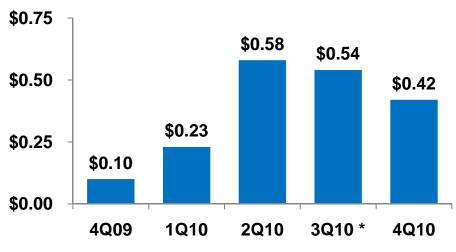
Fiscal 4Q10 Results (Ended 3/31/10)



- + Revenues totaled \$180.4 million, up 34.5% over 4Q09
- + Sales of product & services totaled \$166.9 million, up 39.8% over 4Q09
- + Gross margins on products & services totaled 14.3%, up 120 bps compared to 13.1% in 4Q09
- + Net earnings totaled \$3.5 million, or \$0.42 per diluted share, compared to \$0.8 million, or \$0.10 per diluted share, in 4Q09



Diluted Earnings Per Share

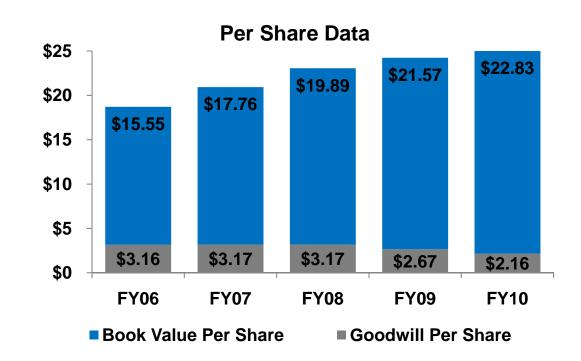


^{* 3}Q10 results exclude a \$4.0 million goodwill impairment charge, see appendix.

Balance Sheet (as of 3/31/10)



- + Cash and Cash Equivalents: \$85.1 million
- + Shareholders' Equity: \$185.5 million
- + Book Value: \$22.83 per share
- + Book Value less Goodwill: \$20.57 per share
- + Debt: \$0.1 million (recourse) and \$53.6 million (non-recourse)



Priorities for Use of Cash

- Retain some cash to maintain strong balance sheet
- Invest in high credit quality leases
- 3) Strategic & prudent acquisitions
- 4) Share repurchases

Phil Norton

CEO

Investment Summary



- + Large addressable market
 - \$958 billion market for IT products and services spending in U.S.¹
 - Highly fragmented: 50,000 potential middle market to larger companies with annual revenues between \$25 million and \$2.5 billion
- + Diversified customer base: commercial, federal, and state/local governments and educational institutions ("SLED")
- + Differentiated business model serving entire IT lifecycle & process
- + Key industry partnerships (HP, Cisco, Microsoft, IBM, VMware, EMC, NetApp)
- + Included in Russell 2000 ® Index and Russell 3000 ® Index
- + Deep expertise in key technologies
- + History of strong organic growth and successful acquisitions
- + Solid balance sheet with significant tangible net worth
- + National direct sales force supported by inside sales and telesales

¹ Source: Gartner Research, <u>Gartner Perspective: IT Spending 2010</u>.

Contact Information





Kley Parkhurst, SVP ePlus inc. (703) 984-8150 investors@eplus.com

ePlus inc.
13595 Dulles Technology Drive
Herndon, VA 20171-3413
(703) 984-8400
www.eplus.com

Appendix: Non-GAAP Financial Results



| RECONCILIATION OF NON-GAAP INFORMATION (in thousands, except per share amount) | Year Ended March 31, | | | |
|--|-------------------------|-----------------|------------------------|------------------|
| | 2010 | | 2009 | |
| GAAP earnings before provision for income taxes as reported Plus: Impairment of goodwill | \$ | 21,082 4,029 | \$ | 22,048 4,644 |
| Non-GAAP Earnings before provision for income taxes Non-GAAP Provision for income taxes [1] | | 25,111 9,931 | | 26,692 11,161 |
| Non-GAAP proforma net earnings | \$ | 15,180 | \$ | 15,531 |
| GAAP net earnings per common share -diluted Non-GAAP proforma net earnings per common share-diluted | \$ \$ | 1.50 | \$ \$ | 1.52 1.84 |
| WEIGHTED AVERAGE SHARES OUTSTANDING - BASIC WEIGHTED AVERAGE SHARES OUTSTANDING - DILUTED | 8,267,374 8,469,226 | | 8,219,318 8,453,333 | |

[1] Non-GAAP tax rate is calculated at the same tax rate as GAAP earnings

Effective income tax rate 39.6% 41.8%

Use of Non-GAAP Financial Information

In this presentation, *e*Plus discloses non-GAAP measures of net income and earnings per share showing the effect of the goodwill impairment charge. A "non-GAAP financial measure" is a numerical measure of a company's historical or future financial performance, financial position or cash flows that excludes amounts, or is subject to adjustments that have the effect of excluding amounts, that are included in the most directly comparable measure calculated and presented in accordance with GAAP in the statement of income, balance sheet or statement of cash flows of the company; or includes amounts, or is subject to adjustments that have the effect of including amounts, that are excluded from the most directly comparable measure so calculated and presented. *e*Plus uses the financial measures that are included in this presentation in its internal evaluation and management of its business. Management believes that these measures and the information they provide are useful to investors because they permit investors to view the Company's performance using the same tools that *e*Plus uses and to better evaluate the Company's ongoing business performance. These measures should not be considered an alternative to measurements required by accounting principles generally accepted in the United States (GAAP), such as net income and earnings per share. These non-GAAP measures are unlikely to be comparable to non-GAAP information provided by other companies. In accordance with SEC regulations, reconciliation of the *e*Plus GAAP information to the pro forma information is provided in the table above. We will also make this presentation available on the investor relations page of our web site at www.eplus.com.